

- Letters are shared when the words intersect.
- 16. A magical woman







Т	G	S	Е	н	L	С	C	T	Y	F	$\times$	Z	U	Р
v	Е	W	С	Р	м	Y	0	Q	S	D	т	в	Р	0
Z	R	т	А	в	V	Ľ	A	S	$\times$	Y	Ν	F	F	Е
G	I	н	L	А	J	F	I	V	T	A	в	А	J	v
W	Ρ	P	U	R	E	D	I	P	s	U	D	А	C	×
P	U	$\times$	$\subset$	$\times$	N	С	А	J	R	N	М	н	Т	N
н	М	כ	A	0	0	$\times$	s	A	U	U	в	Е	0	S
F	Ρ	в	R	к	Т	N	Ρ	N	W	М	S	R	S	z
С	к	Q	D	L	S	Q	Z	×	F	J	D	U	А	v
м	I	F	0	Р	в	A	R	м	$\subset$	L	9	F	Е	v
G	N	Ι	Ρ	Е	М	N	כ	м	U	Ρ	C	L	v	F
G	н	0	S	Т	0	D	U	A	J	М	Е	G	Р	А
Q	F	Е	R	м	т	м	c	L	Q	×	0	м	I	L
0	С	Р	0	W	М	s	к	Е	L	Е	Т	0	N	L
Е	J	F	s	Y	N	Е	E	W	0	L	L	А	н	D

BATS CANDY CAULDRON COSTUMES DRACULA FALL GHOST HALLOWEEN

MUMMY PUMPKIN SKELETON SPIDER TOMBSTONE WITCH

WORDS



**Created by Gullis lästips** 

## CHARACTER:

PLACE:

EVENT:

Almost no preparation is required for this writing activity. All you need to do is have a dice on hand for the kids to roll.

Description: Roll your dice three times to mix and match the different historical subjects. The first number is your character, the second number chooses which place and the third number is the event / problem itself to rewrite. Write down here what you got for character, place and event so that you do not forget. When you have done your three scrolls, write down your Halloween story on the accompanying printer paper.



Created by Gullis lästips








\_

\_\_\_\_

\_

- R.I.P






























Created by Gullis lästips










































Now you can spruce up your home or classroom with this stylish leg range!

#### <u>What you need:</u>

- Scissor
- -Glue
- Heavy paper (Like cornflakes package)
- Bag rivets (also called angel wings)

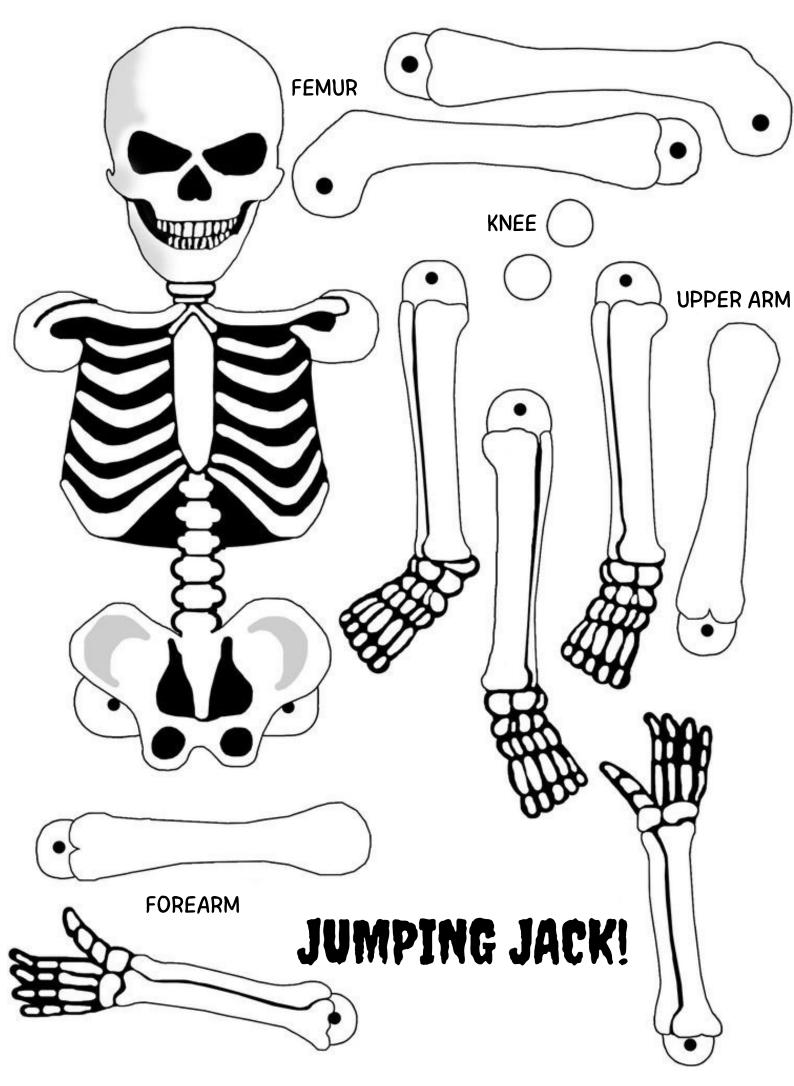
Download and print the page below with the jumping jack.

Glue the print on thicker paper.

Cut out all the parts and make holes where there is a black dot on the skeleton parts.

Attach the parts to the pegs.

Hang on the wall with a string or glue.



Halloween quiz- Gullislastips.se

# NA HAPPY.

### Q U | Z

16 QUESTIONS WITH Associated answers and Answer template





## What other name do carved pumpkins have?

Scary lamps
Jack-o'-lanterns
Evil jacks






What do those who dress up in ghost costumes and walk around knocking on doors say during Halloween?

1. Happy Halloween X. Trick or Treat 2. Buuh!









#### How do bats sleep?

### 1. Lying underground

- X. Standing
- 2. Hanging upside down





### How many letters are there in the word Halloween?

- 1.8
- X. 9
- 2.10







### During which season it is Halloween?

1. September X. October 2. November







#### When are werewolves active?

## At full moon X. On Sundays at midnigh Last night of the month







### Which are petrified by sunlight?

The trolls
The witches
The ghosts





## Which of the following is associated with Halloween?

1. Pumpkin X. Potato 2. Apple







## 9.

## Spiders have 8 legs, but how many eyes do they usually have?

1.2 pcs X.4 pcs 2. 8 pcs





Hamburger
X. Pets such as cats and dogs
People





### What is the name of the author who wrote Frankenstein in 1818?

Bram Stoker
Mary Shelly
Stephen Spielberg







### When is Halloween?

## Always October 31st X. Last weekend in October November 1







At night, Maran was said to give people nightmares in the past, but what did Maran do during the day?

Find fun in the yard
X. Be an ordinary person
She was a witch







### ANSWER

1. X 2. X 3. 2 4. X 5.X 6.1 7.1 8.1 9.2 10.2 11. X 12.1 13. X





Question	1	x	2
Question 1			
Question 2			
Question 3			
Question 4			
Question 5			
Question 6			
Question 7			
Question 8			
Question 9			
Question 10			
Question 11			
Question 12			
Question 13			

Name	
Amount of right answers	



Question	1	х	2
Question 1			
Question 2			
Question 3			
Question 4			
Question 5			
Question 6			
Question 7			
Question 8			
Question 9			
Question 10			
Question 11			
Question 12			
Question 13			
Name			
Amount of			

right answers



Thank you for downloading my material, do not forget to come back and leave a rating.

I hope you enjoy this material.

The material is intended to be used for private use or in individual classroom sets.

Please do not spread the material further, but instead refer to where you picked up the material at Skolmagi.

It would be fun if you tagged @gullislastips if you make posts about my material in social media, so I'll see how you work with it!

P.S Do you want to take part in book tips on children's and young people's books? Then I recommend you to follow Gullis lästips website, I can also be followed on Facebook and Instagram under the name Gullis lästips, as well as other social media.

<u>Here you can get tips on various scary books that are in Swedish aimed at different ages.</u>

If you find any quirks in the material or if you have any input on improvement, please contact me at gullislastips.skolmagi@gmail.com

I wish you a nice day







